
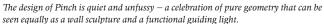

Pinch Elba



Pinch Elba c/o Kate Stokes



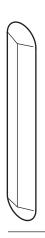




A simple, elongated wall light, offered in two lengths – 400 millimetres and 900 millimetres. Its shield-like form is characterised by a central sharp line or 'pinch' that allows light to fall differently on the Elba stone, accentuating the natural beauty of the material.



Pinch 400 400 x 150 x 55D 1.8 kg



Pinch 900 900 x 150 x 55D 3 kg

Globe*

Pinch 400: 24V LED strip, 3000K warm white, 10W,

900Lm diffused wall wash

Pinch 900: 24V LED strip, 3000K warm white, 14W,

1600Lm diffused wall wash

IP Rating IP20 as standard, IP54 LEDs for outdoor use

available on request

 $\label{eq:dimming} \mbox{Dimmable - Phasecut / 1-10V dimming with other types available}$

on request